



PROF PAQ®-H|-HX



Universal high-performance **PROFIBUS-PA** transmitters For DIN B or larger connection heads

FEATURES MAIN

PROFIPAO-H is a universal temperature transmitter with additional voltage and resistance input. It is designed according to the latest PROFIBUS-PA standard for temperature transmitters, i.e. Profile version 3, Class A & B

PROFIPAQ-HX is the Intrinsically Safe version for use in hazardous areas.

Thanks to the digital output, PROFIPAQ-H/-HX offer very accurate measurements as well as sensor and process information. With double inputs, new features such as two redundant Pt100 in 3-wire connection, are available. Configuration from a PC with Inor software or over the PROFIBUS network is possible.

PROFIBUS-PA

- UP to 125 transmitters in one Profibus network
- Profile 3.0, Class A & B
- Intrinsically Safe applications
- High noise immunity

Time and cost saving PC configuration

- With the Inor Windows software ProfiSoft
- Direct connection from PC to transmitter, without costly PROFIBUS tool
- Complete set-up, including transmitter address, before installation

PROFIBUS configuration - Up to 8 masters

- From 1 to 8 PROFIBUS Master Devices (Master Class 2) over the PROFIBUS network
- Integrated in the Siemens Simatic Step7/PDM system

Universal double inputs

- Accepts RTD, Thermocouple, mV and Ohm
- Double inputs for RTD (3-wire connection), T/C and mV

Multiple outputs

- Measured value of Input 1 and Input 2
 A value calculated from Input 1 and 2: Difference, Average, Minimum and Maximum
- Redundancy with double sensor elements

High accuracy

- Typical accuracy for Pt100: ±0.1°C
- Very low temperature drift
- Accurate CJC
- Sensor matching
- Smart Filter effective noise reduction

Customized linearization *

50 point linearization – any sensor can be matched

Sensor monitoring

- Sensor aging (with double sensor inputs)*
- Low sensor isolation SmartSense*
- · Sensor break and short-circuit

Compact, easy installation

- Large center hole facilitates wiring and mounting
- · Compact design. Fits into DIN B or larger heads

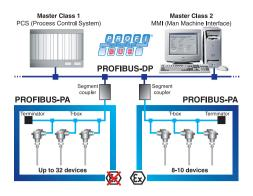
Rugged design

- 1500 VAC input/output isolation
- Excellent EMC performance
- Completely potted
- Rugged industrial terminals
- Tested for 5 g vibration

* Available if configured with INOR software ProfiSoft

INOR Process AB, PO Box 9125, SE-200 39 Malmö, Sweden, Phone: +46-40-31 25 60, Fax: +46-40-31 25 70, E-mail: support@inor.se INOR Transmitter 0Y, Unikkotie13, FI-01300 Vantaa, Finland, Phone: +358-10-421 7900, Fax: +358-10-421 7901, E-mail: support.fi@inor.se INOR Transmitter GmbH, Am Bocksborn 5, DE-63571 Gelnhausen, Germany, Phone: +49-6051 14807, Fax: +49-6051 14806, E-mail: support.de@inor.se KROHNE Temperature Division INOR, 7 Dearborn Road, Peabody, MA 01960, USA, Phone: +1-978-826 6900, Fax: +1-978-535 3882, E-mail: inor-info@krohne.com

www.inor.com



PROFIBUS is a fieldbus network for digital communication over a 2-wire architecture based on the international standard EN 50170. Two levels are used in a PROFIBUS network: the high level PROFIBUS-DP used for process control and the field level PROFIBUS-PA used for field instrumentation.

PROFIBUS-DP Short specificationHigh speed - up to 12 000 kBit/s

- 2-wire cable
- RS 485 transmission technology

PROFIBUS-PA Short specification

- Medium speed 31.25 kBit/s
- 2-wire cable
- IEC 1158-2 transmission technology
- Supports Intrinsically Safe installations
- The transmitter power is supplied over the bus cable

FEATURES OF PROFIPAQ-H/HX



Configuration

PROFIPAO-H/-HX can be configured in two different ways:

· With the Inor Windows software ProfiSoft and a direct connection from PC to the separate communication port of the transmitter. This is a time and cost saving alternative to configuration over the PROFIBUS. The configuration is made without costly PROFIBUS tools (software, interface and segment coupler). The complete set-up, including transmitter address, can be carried out before the installation in the network.

Besides normal configuration, ProfiSoft can be used for basic calibration of PROFIPAQ-H/-HX, saving of configuration files for future use and printing of configuration protocols. ProfiSoft is compatible with Windows 95, 98, NT4.0, 2000 and XP. The program is menu driven and easy to learn. On-line help at the fingertip is an effective tool for all users.

• From up to 8 PROFIBUS Master Devices (Master Class 2), for instance a PC or a PCS (Process Control System) with PROFIBUS interface and integrated configuration software, via a segment coupler.

The DD (Device Description) for PROFIPAQ-H/-HX is integrated in the Siemens PDM system.

Accuracy and stability

PROFIPAQ-H/-HX are designed for applications with the highest demands on accuracy and stability under severe operating conditions. Low linearity and calibration errors - The combination of a highly efficient 50-point linearization and precision calibration equipment

reduces these errors to a minimum (See Specifications). **Temperature and long-term stability** - The reduction of analog circuits (digital output) and the use of quality components give excellent stability for temperature changes and over time (See Specifications).

Measurements with RTD's and other resistances

PROFIPAQ-H/-HX accept inputs from standardized Platinum and Nickel RTDs like Pt10...Pt1000 acc. to IEC 60751 (a=0.00385) and JIS 1604 (a=0.003916) and Ni50...Ni1000 acc. to DIN 43760, as well as inputs from plain resistance sensors such as potentiometers (max. 4000 ohm). 2-, 3- or 4-wire connection can be chosen.

Measurements with thermocouples and plain voltage

PROFIPAQ-H/-HX accept inputs from 12 types of standardized thermocouples as well as plain mV input (max. 1000 mV). For T/C input, the CJC (Cold Junction Compensation) is either fully

automatic, by means of an internal accurate sensor, remote with Pt100 sensor or fixed by entering an external CJ temperature.

Double inputs for RTDs, thermocouples and voltageDouble inputs are available and can be used for arithmetic calculation

such as difference, average and min./max. measurement. Redundancy between two sensors can be activated.

Multiple outputs
When using double inputs for RTD, Thermocouples or mV, 3 output values are available: Each measured value of input 1 and 2 plus the value calculated from input 1 and 2, e.g. Difference, Average, Minimum and Maximum.

Customized linearization*The accurate and versatile 50-point Customized linearization can be used to create any type of linearization curve for RTD, T/C, resistance and mV inputs. The transmitter can be programmed to provide a correct process value in a choice of engineering units for a sensor with non-linear input/output relation.

Sensor matchingThis function corrects known sensor offset errors.

MountingPROFIPAQ-H/-HX are designed to fit inside connection heads type DIN B or larger.

The large center hole, diameter 7 mm / 0.28 inch, allows for alter-native mountings. Four sensor leads or a 1/4" insert tube will easily pass through the hole.

Sensor failure monitoring

PROFIPAQ-H/-HX monitor sensor break and short-circuit. When any sensor lead is broken or short-circuited, a fault indication will be transmitted over the PROFIBUS

The monitoring is furnished with a pulsed excitation current. This eliminates the voltage drop in the lead wires (giving a measuring error), caused by a standard DC excitation current.

Sensor aging monitoring*
If a RTD or thermocouple with double sensor elements is used, PROFIPAQ-H/-HX can often detect sensor aging by checking the reading from both elements. Too big a difference will indicate sensor aging, and fault indication will be transmitted over the PROFIBUS.

SmartSense - Sensor isolation monitoring* SmartSense continuously monitors the isolation resistance of thermocouples and RTD as well as the cabling between sensor and transmitter. PROFIPAQ-H/-HX will react by transmitting fault indication over the PROFIBUS if the isolation resistance is below a user defined level.

SmartSense requires an extra lead inside the thermocouple or RTD.

The Smart Filter detects the difference between fast signal changes and electrical noise, thus allowing for a short update time combined with high noise immunity.

Adjustable damping

For smoothing down instabilities on the input, an additional damping, with a time constant of 0 to 60 seconds, can be activated.

*Only available if configured with Inor software ProfiSoft

	SPECIF	ICATIONS		
Input RTD		2-, 3- and 4-wire connection		
Pt10	(IEC60751, a=0.00385)	-200 to +850 °C		
Pt50	(IEC60751, a=0.00385)	-200 to +850 °C		
Pt100	(IEC60751, a=0.00385)	-200 to +850 °C		
Pt200	(IEC60751, a=0.00385)	-200 to +850 °C		
Pt500	(IEC60751, a=0.00385)	-200 to +850 °C		
Pt1000	(IEC60751, a=0.00385)	-200 to +850 °C		
Pt X ($10 \le X \le 1000$)	(IEC60751, a=0.00385)	-200 to +850 °C		
Pt10	(JIS1604, a=0.003916)	-200 to +850 °C		
Pt50	(JIS1604, a=0.003916)	-200 to +850 °C		
Pt100	(JIS1604, a=0.003916)	-200 to +850 °C		
Ni50	(DIN 43760)	-60 to +250 ℃		
Ni100	(DIN 43760)	-60 to +250 °C		
Ni120	(DIN 43760)	-60 to +250 °C		
Ni1000	(DIN 43760)	-60 to +250 °C		
Sensor current		~250 µA		
Maximum sensor wire resistance		25 Ω / wire		
Input Resistance				
Potentiometer / Resistance		2-, 3- and 4-wire connection		
Low range		0 to 400 Ω		
High range		0 to 4000 Ω		
Customized linearization		Up to 50 points		
Sensor current		~250 µA		
Maximum sensor wire resistance		25 Ω / wire		
Input Thermocouple				
T/C B	Pt30Rh-Pt6Rh (IEC 60584-1)	400 to +1800 °C		
T/C C	W5-Re (ASTME 988)	0 to +2315 °C		
T/C D	W3-Re (ASTME 988)	0 to +2315 °C		
T/C E	NiCr-CuNi (IEC 60584-1)	-200 to +1000 °C		
T/C J	Fe-CuNi (IEC 60584-1)	-200 to +1000 °C		
T/C K	NiCr-Ni (IEC 60584-1)	-200 to +1350 °C		
T/C L	Fe-CuNi (DIN 43710)	-200 to +900 °C		
T/C N	NiCrSi-NiSi (IEC 60584-1)	-200 to +1300 °C		
T/C R	Pt13Rh-Pt (IEC 60584-1)	-50 to +1750 °C		
T/C S	Pt10Rh-Pt (IEC 60584-1)	-50 to +1750 °C		
T/C T	Cu-CuNi (IEC 60584-1)	-200 to +400 °C		
T/C U	Cu-CuNi (DIN 43710)	-200 to +600 °C		
T/C Custom	50 point linearization	-10 to +100 mV		
Input impedance		>10 MΩ		
Maximum sensor wire resistance		500 Ω (total sensor loop)		
Cold Junction Compensation (CJC)		Internal, remote (Pt100) or fixed		
Input Voltage				
Low range		-10 to +100 mV		
High range		-10 to +1000 mV		
Customized linearization		Up to 50 points		
Input impedance		>10 MΩ		
Maximum sensor wire resistance		500 Ω (total loop)		
Double inputs for RTD, Thermocoupl	e and Voltage			
Differential	Output value:	Ch1 - Ch2 or Ch2 - Ch1		
Average	Output value:	0.5 * (Ch1 + Ch2)		
Average with redundancy	Output value:	0.5 * (Ch1 + Ch2), Ch1 or Ch2 if the other one is broken		
Minimum	Output value:	Min (Ch1, Ch2)		
Maximum	Output value:	Max (Ch1, Ch2)		
Output				
Serial output		Acc. to IEC 1158-2		
Cyclic communication w. Master Class 1		Measured values of input 1 and 2, calculated values, status information		
Update time		~ 1 s		
Acyclic communication w. Master Class 2		Transmitter configuration, measured values of input 1 and 2, calculated values,		
		status information. Up to 8 masters possible.		
General data				
Adjustable damping time		0 to 60 s		
Isolation		1500 VAC, 1 min		
Ex-approval	PROFIPAQ-H	ATEX: II 3 G EEx nL IIC T4-T6 (FNICO)		
	PROFIPAQ-HX	ATEX: II 1 G Ex ia IIC T4-T6 (FISCO)		
Power supply	PROFIPAQ-H	9 to 32 VDC		
	PROFIPAQ-HX	9 to 17.5 VDC		
Connection head		DIN B or larger		
Environment conditions				
Ambient temperature	Storage	-40 to +85 °C		
	Operating	-40 to +85 °C		
Humidity		0 to 100 %RH		
Vibration		Acc. to IEC 60068-2-6, test Fc, 10 to 500 Hz, 5 g		
Shock		Acc. to IEC-60068-2-31, test Ec		
		· · · · · · · · · · · · · · · · · · ·		
EMC	EN standards	EN 61326		

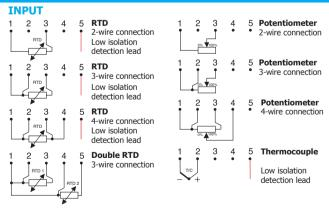
SPECIFICATIONS					
Resolution and Accuracy					
Resolution	Resistance, 0 to 400 Ω	5 mΩ			
	Resistance, 0 to 4000 Ω	50 mΩ			
	Voltage, -10 to 100 mV	0.5 μV			
	Voltage, -10 to 1000 mV	5 μV			
	RTD and Thermocouple	Depends on sensor type			
Accuracy	Resistance, 0 to 400 Ω	40 mΩ (@ 25 °C incl. calibration and linearity errors)			
	Resistance, 0 to 4000 Ω	400 mΩ			
	Voltage, -10 to 100 mV	10 μV			
	Voltage, -10 to 1000 mV	100 μV			
	RTD and Thermocouple	See table below			
Cold Junction Compensation (CJC)	Internal comp.	±0.25 °C			
	Remote comp. (Pt100)	Acc. to spec. for RTD			
Temperature influence	RTD	±0.001 % of (MV+273)/°C			
	Thermocouple Resistance and Voltage	±0.001 % of MV/°C			
Temperature influence CJC	Internal comp.	±0.02 °C/°C			
	Remote comp. (Pt100)	Negligible			
Sensor wire influence	RTD and Resistance, 2-wire	Adjustable wire resistance compensation			
	RTD and Resistance, 3-wire	Negligible, with equal wire resistance			
	RTD and Resistance, 4-wire	Negligible			
	Thermocouple and Voltage	Negligible			
RFI influence	0.15 to 1000 MHz, 10 V/m±0.5 °C				
Long-term stability		Better than ±0.5 °C / year			

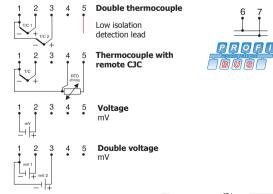
ACCURACY SPECIFICATIONS FOR RTD AND THERMOCOUPLE INPUT

Specified @ 25 °C. Including calibration and linearity errors. CJC error not included.

Input type	Total temperature range	Temperature range 1	Maximum¹ measuring error in range 1	Maximum ¹ measuring error outside range 1	Typical ² measuring error in range 1
RTD Pt10	-200 to +850 °C	-200 to +850 °C	1.5 °C	-	0.8°C
RTD Pt50	-200 to +850 °C	-200 to +850 °C	0.3 °C	-	0.2 °C
RTD Pt100	-200 to +850 °C	-200 to +700 °C	0.15 °C	0.2 °C	0.1 °C
RTD Pt200Pt1000	-200 to +850 °C	-200 to +850 °C	0.3 °C	-	0.2 °C
RTD Ni50Ni1000	-60 to +250 °C	-60 to +250 °C	0.2 °C	-	0.1 °C
T/C type B	400 to +1800 °C	+780 to +1800 °C	1.5 °C	3.0 °C	0.8 °C
T/C type C	0 to +2315 °C	0 to +2100 °C	1.0 °C	1.3 ℃	0.5 °C
T/C type D	0 to +2315 °C	0 to +2200 °C	1.0 °C	1.2 °C	0.5 °C
T/C type E	-200 to +1000 °C	0 to +1000 °C	0.2 °C	0.5 °C	0.1 °C
T/C type J	-200 to +1000 °C	-100 to +1000 °C	0.3 °C	0.5 °C	0.2 °C
T/C type K	-200 to +1350 °C	-100 to +1350 °C	0.4 °C	0.8 °C	0.2 °C
T/C type L	-200 to +900 °C	-100 to +900 °C	0.3 °C	0.5 °C	0.2 °C
T/C type N	-200 to +1300 °C	+100 to +1300 °C	0.4 °C	1.0 °C	0.2 °C
T/C type R	-50 to +1750 °C	+200 to +1750 °C	1.3 °C	3.0 °C	0.7 °C
T/C type S	-50 to +1750 °C	+200 to +1750 °C	1.3 °C	3.0 ℃	0.7 °C
T/C type T	-200 to +400 °C	-100 to +400 °C	0.4 °C	0.7 °C	0.2 °C
T/C type U	-200 to +600 °C	-100 to +600 °C	0.4 °C	0.6 °C	0.2 °C
¹ Conformance level 95 % (2σ)	² Conformance level 68 % (1σ)				

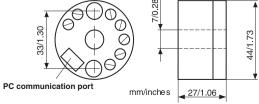
CONNECTIONS, DIMENSIONS, ORDERING INFORMATION





Ordering information

PROFIPAQ-H	70PPH00001
PROFIPAQ-HX	70PPHX0001
PC configuration kit	70CFG00092
Configuration	70CAL00001



OUTPUT

Bus connection

(polarity independent)